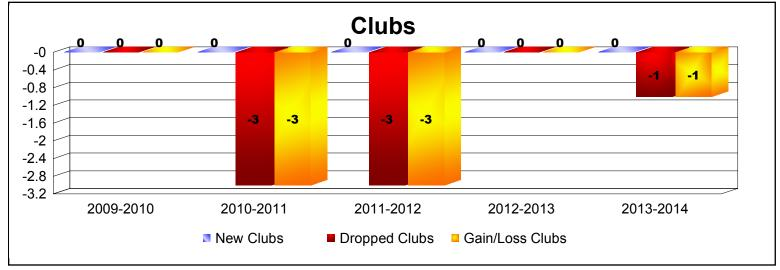
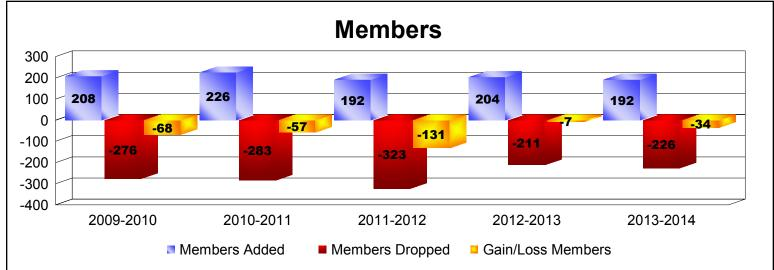
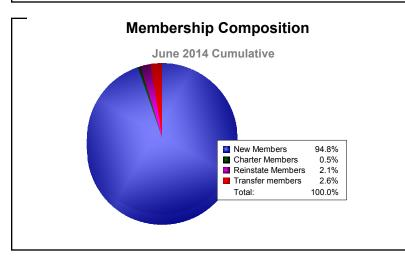
District 1 J

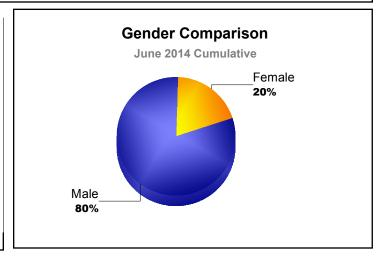
As of June 2014 Cumulative

Year	New Clubs	Dropped Clubs	Gain/ Loss Clubs	New Members	Charter Members	Reinstate Members	Transfer Members	Total Member Added	Total Members Dropped	Gain/ Loss Members
2009-2010	0	0	0	182	0	16	10	208	-276	-68
2010-2011	0	-3	-3	202	0	6	18	226	-283	-57
2011-2012	0	-3	-3	167	0	12	13	192	-323	-131
2012-2013	0	0	0	184	0	9	11	204	-211	-7
2013-2014	0	-1	-1	182	1	4	5	192	-226	-34
Average	0	-1	-1	183	0	9	11	204	-264	-59









MBR0065 Page 1 of 1 9/2/2014 12:28:11PM